# Department of Aviation Good Neighbor Program Community Meeting

## Tuesday, April 30, 2024

## **Rozalind Dickerson Cleaver**

Airport Relations/Community Engagement Manager



AVI-PUB-002.PIO Rev 2 May 3, 2023



## 01 Good Neighbor Program Merger

**02** What's Going On?

**03** DAL Construction Projects

**04** Environmental Updates

**05** Community Engagement Activities

06 Questions & Answers



**AGENDA** 

Good Neighbor Program Merger





• The historical Love Field Environmental Advisory Committee and Good Neighbor Program meetings were combined beginning January 30, 2024.

## • The joint meetings will:

Present the airport's divisional updates

 Provide information that may impact our audience and surrounding area, i.e., North Central TX Council of Governments, Workforce activities, etc.

 Initiate GNP member sub-committees for specific airport interests, e.g., noise, traffic, community events, and

o Offer a hybrid format

## Good Neighbor Program



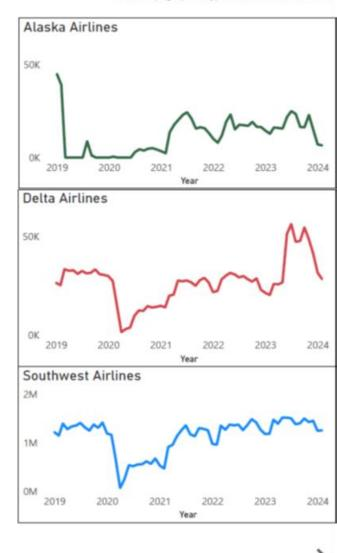
# 01 - What's Going On?



## **Enplanement Data – All Airlines**



Refresh page (F5 Key) to return to default view.



Dallas Airport System

Sum of Alaska Airlines started trending down on October 2021, falling by 27.78% (4,532) in 5 months. Sum of Delta Airlines jumped from 14,116 to 20,602 during its steepest incline between February 2021 and April 2021. Sum of Southwest Airlines experienced the longest period of growth (+97,756) between June 2022 and December 2023. Sum of Southwest Airlines rose by 12,524 in the last Month.

Source:

Airline self-reported data from Dallas Love Field Airport passenger statistics.

#### **Dallas Love Field Airport Total Passengers**

**Enplaned/Deplaned Total Passengers** 

726K Alaska Airlines		2M Delta Airlines		71M Southwest Airline	
Year	Month	Alaska Airlines	Delta Airlines	Southwest Airlines	
2019	January	44,903	26,587	1,215,686	
2019	February	39,089	25,344	1,145,710	
2019	March	0	33,498	1,391,765	
2019	April	0	32,684	1,275,689	
2019	May	0	32,996	1,333,329	
2019	June	0	31,090	1,352,171	
2019	July	0	32,626	1,405,185	
2 <mark>01</mark> 9	August	8,748	31,415	1,313,489	
2019	September	1,145	31,642	1,248,327	
2019	October	0	33,429	1,372,578	
2019	November	0	30,963	1,303,966	
2019	December	0	30,597	1,414,003	
2020	January	0	29,986	1,190,290	
2020	February	473	27,495	1,159,154	

## 2022 – 2023 Enplanement Bookings Data Comparison



0 0 0 0 8,748 r 1,145 0 0 0 0 0	-100.00% -86.91% -100.00%	33,498 32,684 32,996 31,090 32,626 31,415 31,642 33,429 30,963 30,597	32.17% -2.43% 0.95% -5.78% 4.94% -3.71% 0.72% 5.65% -7.38% -1.18%	1,391,765 1,275,689 1,333,329 1,352,171 1,405,185 1,313,489 1,248,327 1,372,578 1,303,966 1,414,003	21.489 -8.349 4.529 1.419 3.929 -6.539 -4.969 9.959
0 0 0 8,748 r 1,145	-86.91%	32,684 32,996 31,090 32,626 31,415 31,642 33,429	-2.43% 0.95% -5.78% 4.94% -3.71% 0.72% 5.65%	1,391,765 1,275,689 1,333,329 1,352,171 1,405,185 1,313,489 1,248,327 1,372,578	21.489 -8.349 4.529 1.419 3.929 -6.539 -4.969 9.959
0 0 0 0 8,748 r 1,145	-86.91%	32,684 32,996 31,090 32,626 31,415 31,642	-2.43% 0.95% -5.78% 4.94% -3.71% 0.72%	1,391,765 1,275,689 1,333,329 1,352,171 1,405,185 1,313,489 1,248,327	21.489 -8.349 4.529 1.419 3.929 -6.539 -4.969
0 0 0 0 8,748		32,684 32,996 31,090 32,626 31,415	-2.43% 0.95% -5.78% 4.94% -3.71%	1,391,765 1,275,689 1,333,329 1,352,171 1,405,185 1,313,489	21.489 -8.349 4.529 1.419 3.929 -6.539
0 0 0	-100.0078	32,684 32,996 31,090 32,626	-2.43% 0.95% -5.78% 4.94%	1,391,765 1,275,689 1,333,329 1,352,171 1,405,185	21.489 -8.349 4.529 1.419 3.929
0 0 0	-100.0078	32,684 32,996 31,090	-2.43% 0.95% -5.78%	1,391,765 1,275,689 1,333,329 1,352,171	21.489 -8.349 4.529 1.419
0	-100.0078	32,684 32,996	-2.43% 0.95%	1,391,765 1,275,689 1,333,329	21.489 -8.349 4.529
0	-100.00%	32,684	-2.43%	1,391,765 1,275,689	21.489 -8.349
	-100.00%			1,391,765	21.489
0	-100.00%	55,490	32.17%		
	-100.00%	22 400		· · · · · ·	5.707
39,089	-12.95%	25,344	-4.68%	1,145,710	-5.769
44,903		26,587		1,215,686	
Alaska Airlines	Alaska Airlines MoM%	Delta Airlines	Delta Airlines MoM%	Southwest Airlines	Southwest Airlines MoM9
		44,903	44,903 26,587	44,903 26,587	44,903         26,587         1,215,686

Airline Average





## Good Neighbor Program



## 02 – Infrastructure & Development Project Updates



7

## Lemmon Avenue Streetscape Enhancements

# Dallas Airport System

## PROJECT UPDATE:

- Sidewalk for trail completed from Shorecrest Drive to Lovers Lane
- Began construction on Midway Manor Park and trail near dealerships
- Expect lane closures throughout duration of construction activities
- Be advised the trail is closed and no pedestrian activity is allowed until full completion of the project

#### **Project status: Construction**

Estimated Project Completion: Summer 2025





## **Crossfield Taxiways**

# Dallas Airport System

## PROJECT DESCRIPTION:

This project will include the construction of Crossfield Taxiways and connecting taxiways, it will also include the construction of the proposed Remain Over Night (RONs), deicing areas, analyze the location of the run-up area and recommend relocation/reconfiguration.

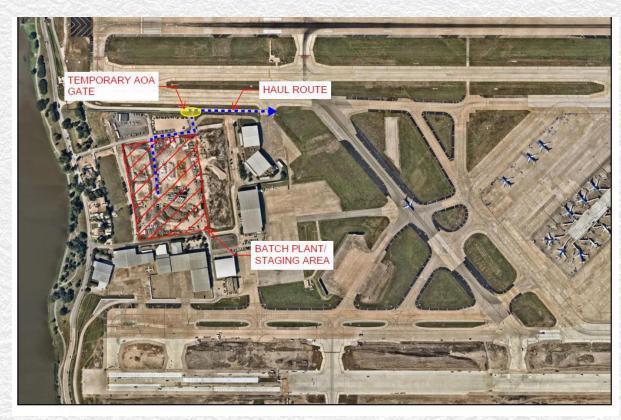
- Access to the airfield will be from a temporary gate in the existing AOA fence
- Construction access to the site is via the VSR

This access route will keep construction traffic confined to the site.

**Project status: Construction** 



Estimated Project Completion: Winter 2024



## **DAL ARFF Station 21 Replacement**

# Dallas Airport System

## **PROJECT DESCRIPTION**

- Provide a new Aircraft Rescue and Firefighting (ARFF station to replace existing Station 21.
- Project will include new access roadway and required utilities to provide service to the facility.

Project status: Bidding Phase Estimated Project Completion: Winter 2025



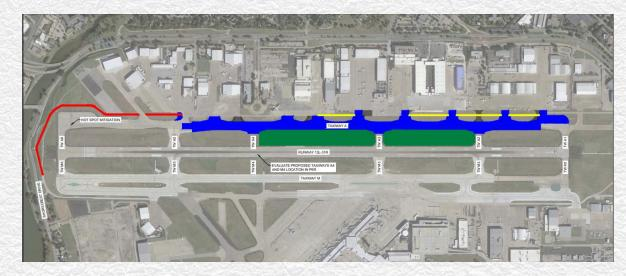


## 13L-31R Runway Safety Area Evaluation and Taxiway A Rehab



## **PROJECT DESCRIPTION**

- Construction Began 01/16/2024
- Review and assess the Runway Safety Area for runway 13L-31R.
- Realign the vehicle Service Road.
- Rehabilitate Taxiway Alpha.



## **Project status: Construction**



**Estimated Project Completion: Summer 2026** 

## **Capital Projects Forecast**



- DAL Baggage Handling System Upgrades
   Analysis
- DAL HVAC System Upgrades
   Design





## DAL Master Plan



# Love What's Next

## Next Public Workshop: August 6, 2024 **Tentative**

- Airport Demand
- Airport Capacity
- Requirements to Meet Demand
  - Early Action Opportunities

How can I stay involved, be informed, and comment on the Master Plan? https://www.DALlovewhatsnext.com



## Why is DAL Completing a Master Plan?

The Federal Aviation Administration (FAA) recommends that airports complete master plans every 7-10 years. DAL would like to develop a **longterm strategy based on the forecast aviation demand**. While the Airport is capped at 20 gates, demand is predicted to continue climbing and the Airport wants to explore options to accommodate that demand efficiently, safely, and economically.

## What are the major challenges that the Master Plan is looking to address?

The current landside and terminal components will be the primary focus of the Master Plan.

## When will projects identified in the Master Plan be implemented?

Projects will be implemented at varying times in response to demand and other triggers over the planning period. Before a project is be implemented, it must undergo thorough analysis such as an environmental review through the National Environmental Policy Act (NEPA). Project funding must be determined before initiation.

## Good Neighbor Program



# 03 - Environmental Updates



## WHAT HAS HAPPENED?



## Level 4 ACA just achieved!

**Earth Day!** 





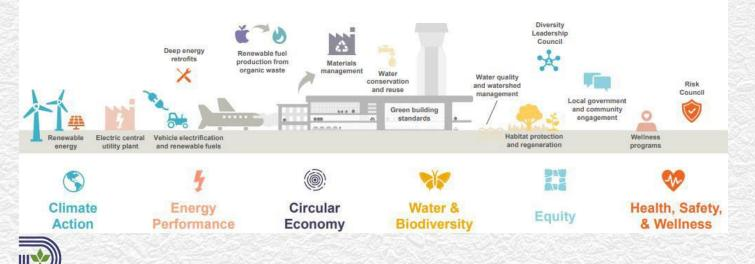


## WHAT THE FUTURE LOOKS LIKE



## **Sustainability Master Plan**

- Kickoff meeting took place on April 1, 2024
- Outlines what changes we want to make



**City of Dallas** 



**JetWind** 

## Voluntary Noise Program (VNP)

# Dallas Airport System

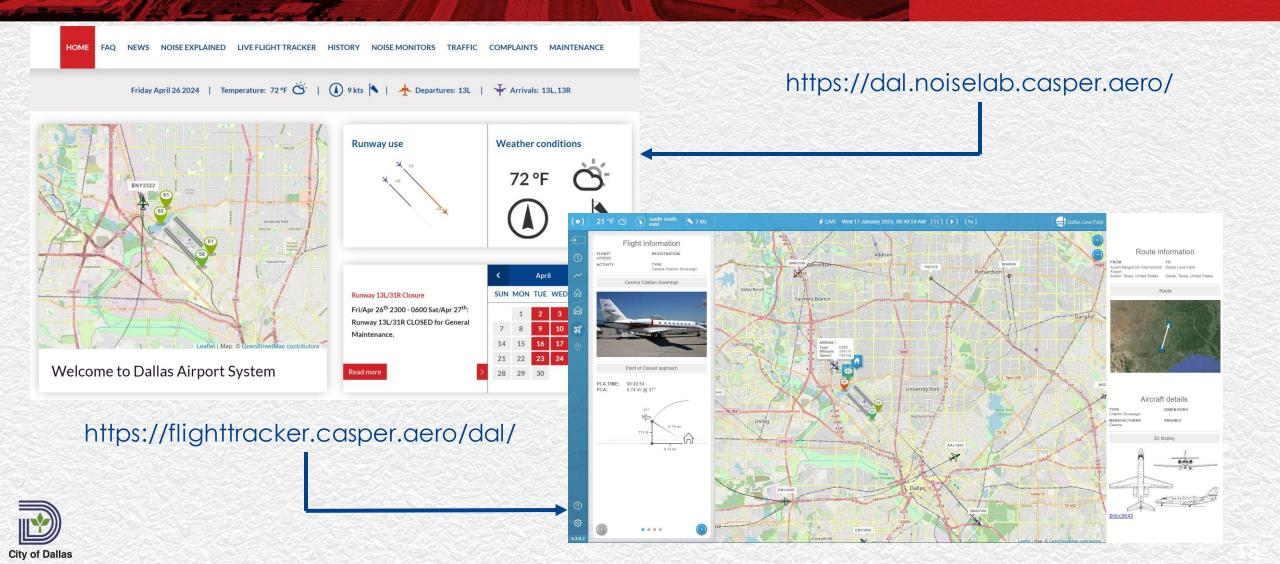
- To better respond to the concern of our neighbors, the City of Dallas' Department of Aviation has developed a Voluntary Noise Program.
- DOA serves as a liaison between the community and FAA while also disseminating noise information to stakeholders through outreach.
- The Federal Aviation Administration manages all aspects of the National Airspace System in the United States.
- FAA's Air Traffic Control directs commercial air traffic to and from DAL Airport.
- DAL's Noise and Operations Monitoring System (NOMS) utilizes Casper Airport Solutions to monitor and understand aircraft.





Flight Tracker





## SUBMITTING A NOISE COMPLAINT

# Dallas Airport System

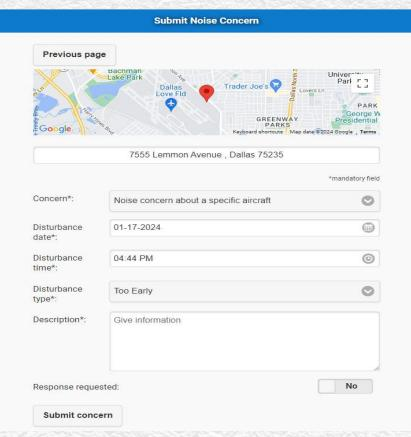
All noise complaints are logged and reviewed daily by utilizing a Noise and Operations Monitoring System (NOMS) powered by Casper. DOA seeks to provide as much information as possible when investigating and responding to noise complaints.

#### **Guidelines and Standards**

- Noise complaints will only be logged when they contain accurate and complete information, including the first and last name, physical address, date and time of the noise occurrence and means of contact (telephone number or email address) if feedback is requested.
- It is recommended that noise complaints should be reported within one week of the occurrence.
- •The FAA's Aviation Noise Ombudsman serves as a public liaison for issues about aircraft noise questions and complaints.
  - FAA Noise Portal:

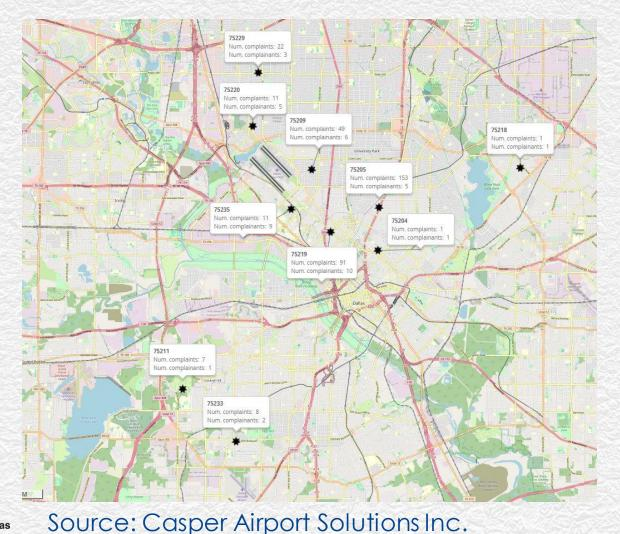


https://noise.faa.gov/noise/pages/noise.html Email: 9-asw-noise@faa.gov



# NOISE COMPLAINTS ((JANUARY – MARCH 2024)





City of Dallas

Disturbance Type	# of Complaints	% of Complaints
Loud	155	43.8%
Low	25	7.1%
Preferential Runway	63	17.8%
General Aviation	18	5.1%
Too Early	8	2.3%
Too Late	52	14.7%
Too Frequent	20	5.6%
Other	13	3.7%
TOTAL	354	

Time Complaint Received	January	February	March
Day Hours (6 a.m 9 p.m.)	19	77	82
Night Hours (9 p.m 5:59 a.m.)	33	52	91
TOTAL	52	129	173

Noise Con	nplaint Source
Web	352
Email	0
Phone	2
Total	354


## **2023 DNL CONTOUR DATE UPDATES**



- The 2023 DNL Noise Contours are scheduled to be completed by the end of May 2024.
- The 2023 DNL Noise Contours are an important first step for our VNP updates.



## **Helpful Links**







**Online Flight Tracker** 

https://flighttracker.casper.aero/dal/

Flight Tracker Tutorial

https://www.youtube.com/watch?v=N236Fp7urh8

FAA Dallas Love Field Air Traffic Operations

https://www.youtube.com/watch?v=7E4-SIZKnYM

For noise concerns visit

https://dal.noiselab.casper.aero/


For noise inquires email

avinoise@dallas.gov

Good Neighbor Program

> 04 - Community Engagement





## 2024 Events & Activities To-Date

# Dallas Airport System

- 02/03/2024 DISD "STEM" Expo
- 02/15/2024 CAREER/COLLEGE Day @ Boude Storey Middle School
- 02/16/2024 CAREER/COLLEGE Day @ Obadiah Knight
   Elementary School
- 02/21/2024 CAREER/COLLEGE Day @ Kleberg Elementary School
- O2/22/2024 HBCU Alum, Divine Nine & BEST Members Education & Empowerment Day
- 02/28/2024 DAS/DISD "Leaps & Bounds" Education Day @ Frontiers of Flight Museum





## 2024 Events & Activities To-Date



03/06/2024 - Richland Collegiate High School CAREER Fair 03/20/2024 – Homeschool Group DAL Airport Tour 03/28/2024 - CAREER/COLLEGE Day @ Montessori Academy @ Onesimo Hernandez 04/19/2024 - CAREER/COLLEGE Day @ William Lipscomb Elementary School 04/19/2024 - CAREER/COLLEGE Day @ George W. **Truett Elementary School** 04/24/2024 - CAREER/COLLEGE Day @ Henry B. Gonzalez Personalized Learning Academy **Elementary School** 

City of Dallas



# Questions & Survey

Dallas Airport System



- Q. When will the new noise contours be available?
  - A. The 2023 DNL Noise Contours are scheduled to be completed by the end of May 2024.



- Q. Status the various FAA-mandated studies for the Denton noise barrier, Trinity Departure, limitations on reverse thrust, etc.
  - A. We have no plans for a separate emergency entrance.
- Q. Status of the Mockingbird traffic study.
  - A. There has been no study done by North Central Texas Council of Government (NCTCOG). There was initial discussion of preparing one, but the focus was shifted to Medical District and their needs.
- Q. Please explain why planes using east runway do not stay directly over Lemmon. Any deviance at all (even 1/2 block) puts them over dense residential and greatly impacts sound level.
- A. This would have to be addressed by air traffic control, as well as the location from which they are arriving.
  Dallas Airport System

- Q. What are the plans for runway extensions over Bachman Lake?
  - A. Department of Aviation (DOA) has plans to conduct several noise studies that have the possibility of mitigating noise; once those studies have been conducted, with approval DOA will explore funding options.
- Q. What are the plans for a new north entrance to Love Field?

A. There are no plans for a north entrance to Love Field.

• Q. Please be prepared to discuss the state of disrepair of Mockingbird Lane and why the street, median, and signage poles are not on the bond.

A. Mockingbird Lane is in the City's ROW. It is under the management of The Department of Public Works. The Department of Aviation does not oversee the Bond Program nor receive funds from it. This request for adding it to the Bond would have to go through the City Council's Office as a project to be considered.



#### Q. Can you please let us know what you're doing to alleviate sound/noise usage on the Denton Drive runway?



A. Department of Aviation has plans to conduct a study on the implementation of a noise barrier along Denton Drive to assess its feasibility. Once the study is complete, Department of Aviation will plan accordingly.

## • Q. What are to be the hours of operation for Love Field?

A. The terminal lobby is open 24/7 and passengers may enter the building at any time. However, the TSA security checkpoint opens at 4:00 am. Ticket counter hours vary by airline. We recommend contacting your airline for information regarding their schedule.

#### Q. What is the methodology for the allocation of operations between the East and West runways?

A. Air Traffic Control has sole responsibility of assigning runway utilization based on safety and efficiency.

 Q. What is the status of the Trinity Departure for both the East and West runways?

Res A

A. Currently under review.

- Q. Equalize all aircraft on both runways NOW. The Denton runway is longer, newer and safer yet, almost 70% of the jet traffic takes off and lands on the Lemmon Ave. runway. (Build a taxiway parallel to Bachman Lake to solve any taxiway safety concerns – which is now under construction – thank you!)
  - A. Air Carrier operations are balanced between both runways. General Aviation traffic favors Lemmon Ave runway because their services are on that side of the airfield. This limits the amount of times aircraft would have to cross active runways for safety of passengers/aircraft.
- Q. Until that taxiway is built, slow down enough traffic to safely redirect Lemmon Avenue runway GA & Commercial traffic to the Denton Runway.



 Q. Require "hush kits" on all Love Field general aviation jet traffic or they must go to DFW Airport – no exceptions.



- A. See Airport Noise and Capacity Act: transfers authority for regulating airport noise to the FAA.
- Q. Change air traffic from 6am to 11pm to 7am to 10pm or earlier!
  - A. Federally obligated airport we are required to remain open 24/7/365.
- Q. Direct traffic to have a higher angle of attack (GA Jets often take off to low & loud) and/or navigate over the Trinity River upon take off away from voters' residences and over more commercial real estate. And any other strategic initiatives to minimize noise.
  - A. See response #1 FAA oversees airspace, including all departure procedures. City is looking to conduct several studies regarding noise in 2026 for implementation measures in the VNP.



- A. All noise monitors should be operational. Please reach out to <u>AVINoise@dallas.gov</u> if you observe noise monitors out of service.
- Q. Love Field complaint form is hard to find for any citizen who wants to file a complaint.
  - A. <u>https://flighttracker.casper.aero/dal/complaint/</u>

